

# South Sudan COVID-19 Weekly Epidemiologic Bulletin

Issue #: 31

02 – 08 August 2021

**Epidemiologic Week 31** 



# Summary statistics for Epidemiologic Week 31

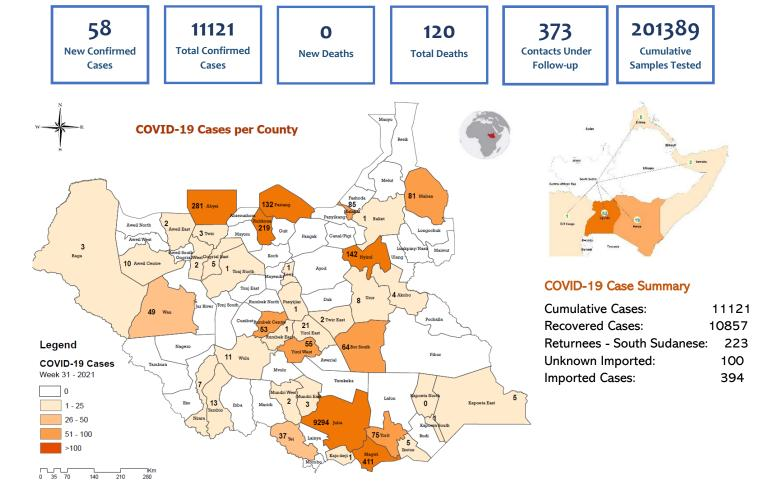


Figure 1. Map of cumulative reported COVID-19 cases, by county



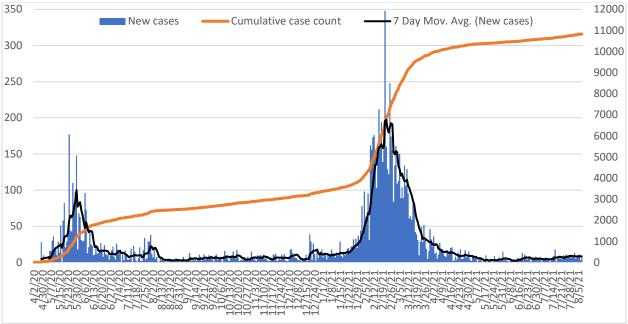


Figure 2. Epidemiological curve of reported cases through Week 31, showing new cases (blue bars), rolling 7-day average of reported cases (black line), and total cumulative reported cases (yellow line)

## Epidemiology and Surveillance Update

Fifty-eight new cases were identified in Week 31, bringing the cumulative number of confirmed cases to 11121, including 394 imported cases mainly from South Sudanese returnees (223), Uganda (52), and Kenya (19). There were six new imported cases in Week 31 (all from the Nimule point of entry). Moving averages for yield, case count, and proportional daily case change are trending upward. For example, there was a 9.2% increase in the 7-day moving average for new cases in the last seven days. There were no reported deaths in Week 31, so the cumulative deaths remained at 120. However, mortality surveillance and reporting in the community needs to be more active (i.e., the mortality surveillance team needs to respond to all community death alerts and visit mortuaries every day to look for suspect deaths and swab them). The case tally for Week 31 represents only 0.5% of the cumulative case total, compared to a high of 19.8% in Week 07 during the peak of the second wave [Figure 2].

At the end of Week 31, 35 (43.8%) of the 80 counties in the country have a confirmed case [Figure 1]. There was no county with a first confirmed case this week. Cumulatively, the age distribution of cases reported is skewed towards people under 50 years old, with most cases occurring in the 20-49 age group and skewed heavily towards males [Figure 3]. Fifty-seven percent of cases reported their nationality as South Sudanese, with a significant proportion (22.5%) with unknown nationality [Figure 4]. Despite expanded testing and increases in cases, the demographic breakdown profiles of the cases have not changed since the beginning of the outbreak. However, certainty about the case profiles is affected by increased lack of individual-level data and line lists especially from private testing facilities and GeneXpert (GXP) testing sites. This affects our ability to properly detect any changes in profiles.

About 60.3% of the cases in Week 31 were reported through traveler screening, with the remaining cases coming through alerts (19.0%) especially at the GXP sites, point of entry (PoE) screening at Nimule



land crossing (10.3%), and contact tracing (10.3%). Cumulatively, pre-travel screening account for the greatest proportion of cases (62.4%), followed by contact tracing (11.1%), alerts (8.0%), and sentinel surveillance (7.8%) [Figure 5B]. Four testing sites (NPHL [19], Med Blue [10], Nimule [7], and Queens Medical Complex [6]) contributed most (72.4%) of the reported cases in Week 31. The cases reported in Week 31 came from Central Equatoria (75.9%), Eastern Equatoria (10.3%), Jonglei (8.6%), Ruweng Administrative Area (3.4%), and Abyei Administrative Area (1.7%). Upper Nile, Western Bahr el Ghazal, Lakes, Northern Bahr el Ghazal, Unity, Western Equatoria, and Warrap did not report any cases in Week 31 [Figure 6]. In Week 31, four healthcare workers were confirmed as cases, bringing the cumulative case tally among healthcare workers to 269. Most of the cases among healthcare workers came from Central Equatoria (226), followed by Eastern Equatoria (14), Abyei (13), and Jonglei (10). Three states (Upper Nile, Western Bahr el Ghazal, and Northern Bahr el Ghazal) have not reported any cases among healthcare workers [Figure 7].

We have been seeing more testing reported from the states, mostly driven by further decentralization of GXP machines throughout the country (at least 30 sites). However, it is still difficult to know if there is community transmission in the states because there is still not enough testing being done. Nevertheless, notable clustered outbreaks have been reported in past epi weeks in Nzara, Yirol, Bentiu, Bor, Lakien, Pariang, Ruweng, Mapourdit, and Pamir, although epidemiological data usually lag in communication to the national authorities once the outbreaks are in the flourishing stages. Overall, COVID-19 surveillance and testing at sub-national levels continue to be weak and are in need of scaling up.

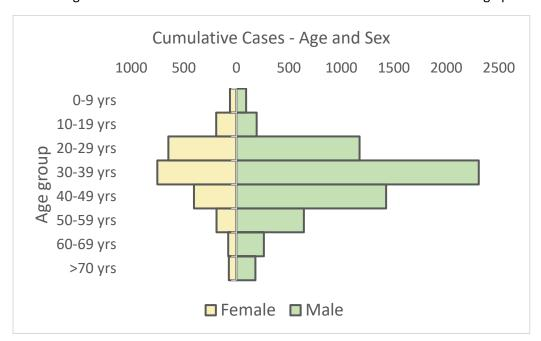


Figure 3. Distribution of cumulative reported cases by age and sex



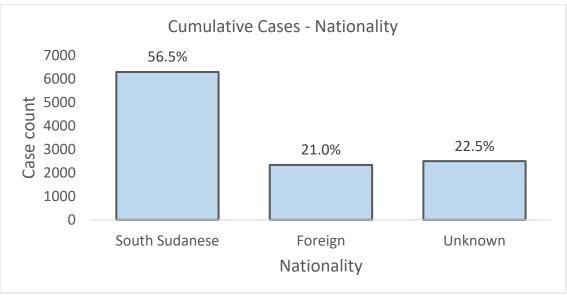


Figure 4. Distribution of cumulative reported cases by nationality

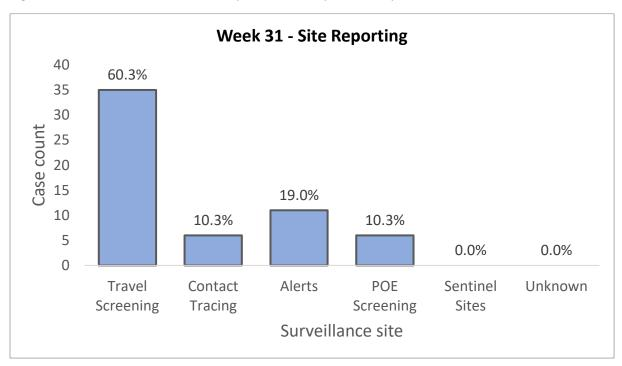


Figure 5A. Case by surveillance site (Week 31)



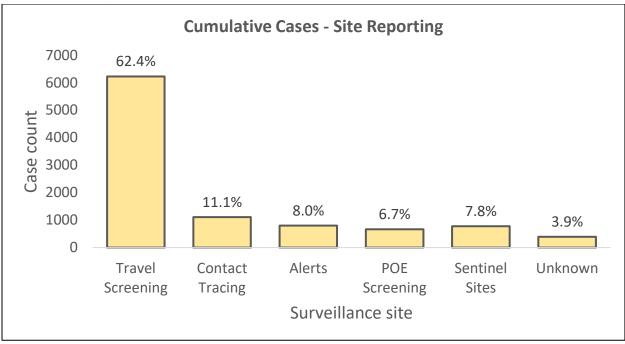


Figure 5B. Cases by surveillance site (cumulative)

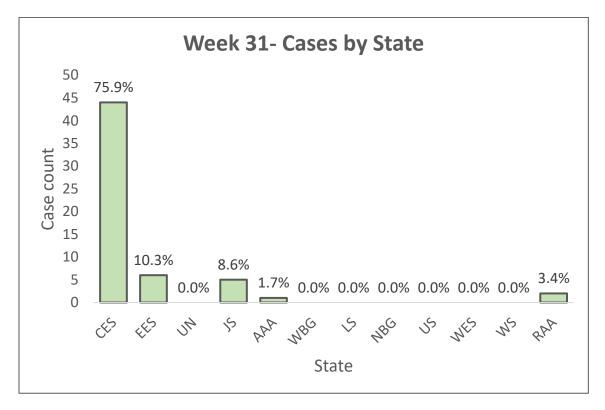


Figure 6. Case distribution by state (Week 31)



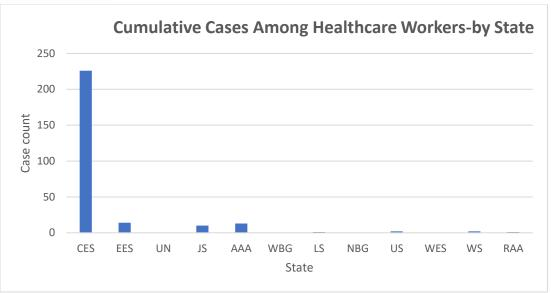


Figure 7. Cases among healthcare workers by state (cumulative)

- This week showed a 18.4% increase in the number of reported cases compared to Week 30. There were no new deaths confirmed in Week 31. However, there is a need for a more active mortality surveillance to identify COVID-19 deaths in the community. While trends in moving averages for proportional daily case change, case count and positivity yield have declined in recent epi weeks, it is important to conduct regular genomic sequencing to know which variants of SARS-CoV-2 are in circulation since they might change the transmissibility, clinical presentation, and severity of the disease among the population. So far three variants of concern (Alpha [B.1.1.7], Beta [B.1.351], and Delta [B.1.617.2]) have been identified in the country
- Identification of duplicated cases is an ongoing activity by the EOC data management unit with support from partners. About 178 duplicated cases have already been identified using a combination of core variables (e.g., name, age, and phone number). The EOC will develop SOPs to standardize the process of removing duplicates and replacing them with new cases. In addition, the EOC has mandated all private testing facilities to use the MOH approved CIF, although this is currently only happening at Queens Medical Complex and Nojum and still pending at Med Blue, Crawford, Biolab, and PIC Diagnostics. Use of this form will allow for duplicate cases to be easily identified using a core group of variables including name, age, phone number, sex, and having had a previous COVID-19 test
- Improved quality of data collection on individuals tested with key variables including surveillance site, nationality, age, sex, previous test history, clinical profile/symptomology remains critical to understand and characterize cases. The lack of complete individual-level data from some private testing sites as well as from most facilities using GXP testing continues to affect our ability to fully describe the outbreak in South Sudan
- Contact tracing and alerts accounted for 10.3% and 19.0% of this week's case tally respectively, with most cases still coming from pre-travel screening (60.3%). Cumulatively,



- cases originating from contact tracing (11.1%) and alerts (8.0%) remain important to improve case surveillance in these populations with timely screening/testing of suspects and all listed contacts
- Despite recent improvement in reporting of results from GXP testing sites at sub-national level
  and the addition of backlogged data, only 11.0% of all confirmed cases have been detected in
  states other than Central Equatoria and Eastern Equatoria. In addition, about 83.7% of all cases
  have been detected in Juba compared to 16.3% outside of Juba, indicating that surveillance,
  testing, and reporting need to be improved and expanded in locations outside Central
  Equatoria
- Although there is improved reporting of data from GXP testing sites, the data are currently
  provided in aggregate versus at the individual level format. Partners supporting the GXP testing
  sites need to provide to the EOC Data Management Unit individual-level data for both positive
  and negative results in order to better characterize the outbreak in these locations

## Laboratory Update

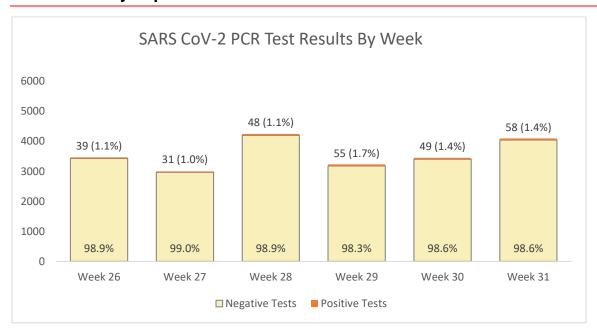


Figure 8. SARS-COV-2 PCR test results by week

- Average positivity yields have been declining in recent epi weeks (after peaking at 22.4% in Week 07), reaching a low of 0.4% in Week 19 before increasing to 1.4% this week [Figure 8]
- There are anecdotal reports of quality control challenges at the private testing clinics (e.g.,
  positive result at a facility turning negative in another and re-testing cases before the stipulated
  follow-up period has elapsed). The NPHL and EOC must implement a system of quality
  assurance for all COVID-19 testing laboratories in South Sudan. This can be adapted from the
  quality assurance (QA) system already in use for HIV and tuberculosis in the country



- Positivity yields have declined significantly in recent epi weeks. However, positivity is still high in GXP testing sites due to the targeted testing (i.e., alerts, suspected cases, and contacts of cases) done at these locations. Positivity yields were as follows in Week 31: Crawford (1.4%), Med Blue (0.7%), NPHL (2.9%), Queens Medical Complex (0.8%), Nojum (0.0%), Nimule (2.1%), PIC Diagnostics (0.0%), Biolab (1.4%) [Figure 9A], Kapoeta (0.0%), Magwi PHCC (0.0%), Lankien (38.5%), Torit (0.0%), Nzara (0.0%), Tambura (0.0%), Yambio (0.0%), Agok (1.0%), Maridi (0.0%), Pariang (0.0%), and Pamir (5.4%) [Figure 9B]. Approximately 201389 SARS-COV-2 PCR tests have been performed throughout the outbreak with 5.5% crude positivity
- Currently, there is limited QA oversight of private testing facilities by the NPHL. As discussed above, the NPHL must implement a QA system for all COVID-19 testing laboratories in South Sudan
- Reluctance to use MOH data capture tools, late and aggregate reporting (i.e., no individual-level data), and refusal to facilitate the work of the contact tracing and case management teams, have been major challenges from working with the private testing facilities. It is important that the private testing laboratories fully cooperate with the country COVID-19 SOPs including on testing protocols and data collection and reporting requirements
- Lastly, the EOC needs to produce a comprehensive testing dataset (combining positive and negative results with the CIF variables). This is important to calculate yields of sub-groups presenting for testing to see whether the epidemiology is changing for any of them (e.g., age groups, sex, clinical profile, testing category, etc.). For example, despite expanded testing and increases in cases, the demographic breakdown profiles of the cases have remained unchanged. A comprehensive testing dataset could tell us if the profile of those presenting for testing is the same as it was during the first six months of the outbreak

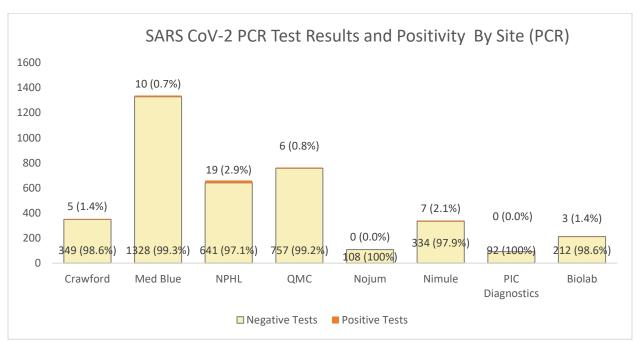


Figure 9A. SARS-COV-2 PCR test results and positivity by testing site [PCR] (Week 31)



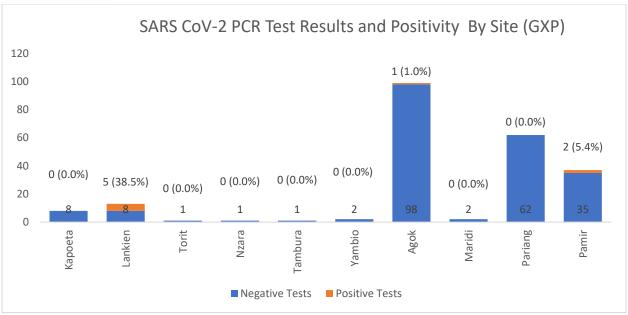


Figure 9B. SARS-COV-2 PCR test results and positivity by testing site [GXP] (Week 31)

## Hotline/Alert System Update

There were 17 potential COVID-19 alerts (all through the call center/hotline) in Week 31, an increase of 21.4% from the alerts reported in Week 30. All 17 alerts were verified and investigated by the rapid response team (RRT). Samples were collected from all 17 (100%) of investigated alerts [Figure 10]. About 47.1% of the potential alerts were from Central Equatoria followed by Eastern Equatoria (23.5%), Western Bahr el Ghazal and Western Equatoria (11.8%), and Warrap (5.9%). Northern Bahr el Ghazal, Lakes, Unity, Jonglei, and Upper Nile did not report any alerts in Week 31 [Figure 11]. Eleven alerts tested positive for COVID-19 this week. Cumulatively, 2973¹ alerts have been reported, of which 2845 (95.7%) have been verified, and 2763 (97.1%) of the verified alerts were sampled.

<sup>&</sup>lt;sup>1</sup> Excludes any alerts not reported by the Watch Desk



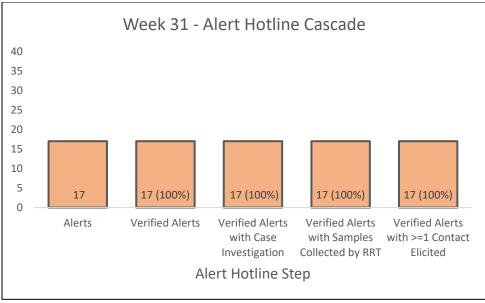


Figure 10: COVID-19 related alerts cascade (Week 31)

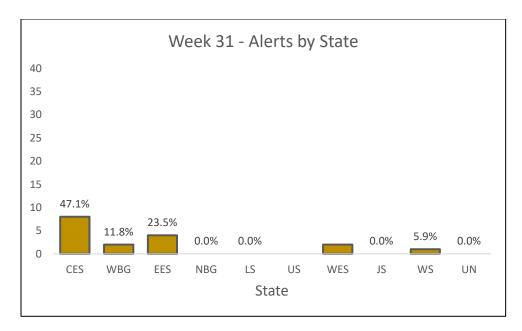


Figure 11: COVID-19 related alerts by state (Week 31)

- All verified alerts (17) screened to meet case definition for COVID-19 were investigated and sampled
- Eleven of the sampled alerts in Week 31 tested positive
- Alerts represent a small number of total tests run in South Sudan (1.4%). Understanding the reasons behind the low number of alerts via the call center/hotline should be investigated to



identify root causes and potential drivers to remediate. Moreover, alerts outside of Central Equatoria are generally limited. Ongoing discussions to strengthen the hotline system and RRT, case investigation, contact tracing, sentinel sites, and mortality surveillance teams continue to be needed

## **Contact Tracing System Update**

During Week 31, there were 43 cases in Juba County, all (100%) of which were distributed to ICAP by the EOC for contact listing and tracing. Thirty-seven (86.0%) of the 43 cases were eligible for contact listing (i.e., had valid phone numbers), of whom 17 (45.9%) provided contacts (up from 40.5% in Week 30). From the 17 cases that provided contacts, a total of 95 contacts were listed, providing a case to contact ratio of 1:5.6 (up from 1:4.2 in Week 30). Since community-based contact tracing started in early October 2020, a total of 6394 contacts have been elicited from 733 cases (a ratio of 1:8.7), of which 373 (5.8%) are still under active follow-up. Seventy-three contacts have completed their follow-up period this week, with a cumulative total of 4324 (67.6%) thus far. None of the 373 contacts followed up in Week 31 reported COVID-19 related symptoms. Samples were collected from 152 contacts this week. Six of the 152 contacts sampled this week tested positive for COVID-19. Cumulatively, 16817 contacts have been listed and followed up since the first confirmed case was reported in April 2020, of which 15249 (90.7%) have completed follow-up.

#### Interpretation and recommendations

- Solicitation of contacts from cases continues to be a challenge for the contact tracing team. For example, 20 (54.1%) of the 37 cases with valid phone numbers this week did not list any contacts. These cases either did not pick up their phone (8), the phone number listed did not go through (9), the case claimed the phone number called was not theirs (2), or the case denied they ever tested for COVID-19 (1). The contact tracing team has embedded data clerks in four of the six private testing facilities to facilitate contact listing and checking of listed phone numbers for active status when the contact tracer is still engaged with the case
- The main barriers to enroll contacts successfully continue to be:
  - 1) Unwillingness of cases to list contacts
  - 2) Incorrect contact addresses (physical location and phone number)
  - 3) Contacts not answering their phones

#### Case Management Update

Most cases that record the type of case management are managed at home (40.1%), with very few admitted to a health facility or hospital. A significant proportion of cases continues to have "unknown" (59.5%) case management type at first contact. Ninety-eight percent (10857) of all cases were discharged as of Week 31, with 144 cases (1.3%) under active follow-up. One hundred and twenty cases have died, yielding a case fatality rate of 1.08% [Fig 12].



Case management at first detection	Count	Percent of total cases
Home management	4424	40.1%
Hospital	19	0.2%
Isolation center	4	<0.1%
UN health facility	2	<0.1%
UN home management	3	<0.1%
Died	10	0.1%
Unknown	6562	59.5%

Table 1. Distribution of case management type for cumulative cases, showing total count and as a percent of total cases. Data obtained for date of first contact with the patient

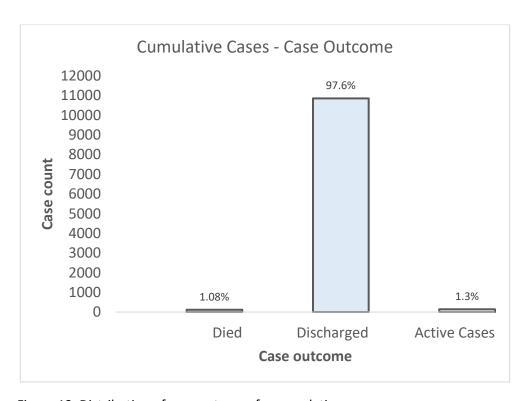


Figure 12. Distribution of case outcome for cumulative cases

- Most cases with a case management type are managed at home. About 59.5% of all cases do
  not have case management type reported, with documentation entirely absent for several
  reporting weeks. The coordination of case management data needs to be improved between all
  reporting and receiving parties
- The case fatality rate stands at about 1.08%



#### Risk Communication and Community Engagement Update

The following achievements were registered during Week 31 under the risk communication and community engagement (RCCE) pillar:

- Community-based contact tracers supported by ICAP, provided information about COVID-19 to 1673 persons
- Main challenges for the RCCE pillar include:
  - 1) Community non-compliance with COVID-19 preventive measures
  - 2) Stigmatization of COVID-19 prevents people from reporting suspected cases to the hotline

## Points of Entry Update

During the epidemiological week, IOM screened 3397 (2436 males, 961 females) travelers from Nimule land crossing. The number of travelers screened at the Nimule PoE has decreased steeply in recent epi weeks due to the partial lockdown measures that were put in place in Uganda. These measures were lifted in Week 30, so the number of travelers is expected to rebound in the coming weeks. Nimule PoE screens only arriving travelers. No traveler underwent secondary screening. The cumulative number of travelers screened for COVID-19 from Feb 15, 2020 to August 8, 2021 is 654505.

Most of the travelers screened at Nimule PoE this week were truck drivers and returnees. Of the 3397 inbound travelers, 1588 were returnees, 379 were other nationals other than truck drivers, and 1430 were truck drivers. The returnees from the camps are allowed to proceed to their destination without undergoing quarantine or presenting COVID-19 certificates but random samples are taken from at least one traveler per household. Other nationals and truck drivers are required to present valid COVID-19 free certificate to enter South Sudan.

IOM continues to support surveillance at Nimule PoE and actively participate in all the established coordination mechanisms for COVID-19 including technical working groups, state task force and national taskforce meetings in Nimule.

#### Vaccination Update

South Sudan has exhausted its first batch of vaccines from the COVAX facility in Week 28. The second batch is expected in mid-August 2021. So far, South Sudan has vaccinated 57096 people, of whom 4763 are fully vaccinated and 52313 have received one dose.



For more information, please contact the South Sudan Public Health Emergency Operation Centre [PHEOC]

Email: <a href="mailto:sspheoc@gmail.com">sspheoc@gmail.com</a>
Tel #: +211922202028

For additional information follow these links:

http://moh.gov.ss/daily\_updates.php

http://moh.gov.ss/covid-19.php

Note: COVID-19 testing in South Sudan is free of charge for alerts, contacts of cases, and suspected cases